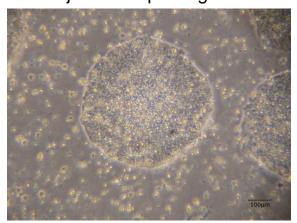
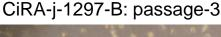
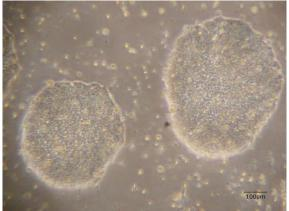
[CiRA-j-1297] Morphology of iPSC colonies

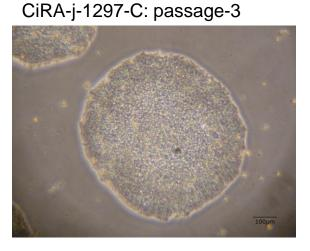
CiRA-j-1297-A: passage-3







CiRA-j-1297-D: passage-3



CiRA-j-1297-E: passage-3



CiRA-j-1297-F: passage-3



(All images were captured at 4x magnification)



This project was supported by AMED, Japan Agency for Medical Research as a research program of "Fundamental research of promote establishment of disease-specific iPS cells".